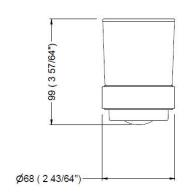


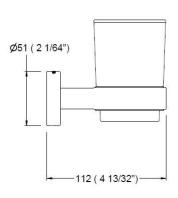


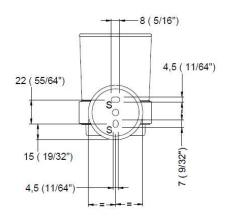
GW05 71 04 03

Tumbler holder "Nimbus series"

BACK VIEW WALL MOUNTING







Dimensions: ±3%

TECHNICAL DATASHEET

COMPONENTS AND MATERIALS

- Concealed wall plates (2 units) AISI 304 stainless steel. Secured to wall with two screws.
- Main body –AISI 304 stainless steel, 2,5mm thickness. Matt black powder coat (RAL 9004), 115 μm thickness. Secured to wall plates with two stainless steel screws.
- Translucent round glass made of glass
- Fixings set Two Ø 6mm wall plugs, two Ø 4mm screws and one Allen key.

OPERATION

Suitable for hotel or residential bathrooms. No specific operation instructions.

MOUNTING

Loosen main body bottom setscrews so wall plates can be removed. Drill four \emptyset 6mm holes to suit provided wall plugs (6mm) and screws (4mm) at S points indicated in technical design. Secure wall plates to the wall. Place main body and tighten setscrews at the bottom so to secure with wall plates.

ARCHITECTURAL SPECIFICATION

Genwec tumbler "Nimbus series" with wall support shall be made of AISI 304 stainless steel. Shall be RAL 9004 matt black powder coated with a thickness of 115 μm . Edges should be smooth for user safety. This product consists of a metal support fixed to the wall with a rear concealed plate and the glass housed on this one. The product will be soft to touch.

SPARE PARTS

GW05 71 90 00 - Fixings set